## 1, 2, or 3Ø – Linear AC Power Source

## 500VA 20-5,000 Hz

1Ø → 0-338V<sub>L-N</sub> 2Ø → 0-600V<sub>L-L</sub> 3Ø → 0-338V<sub>L-N</sub> / 585V<sub>L-L</sub>

#### **Standard Features:**

- Advanced Linear Amplifiers Provide Very Low Voltage Distortion, no Switching Noise, Fast Voltage and Current Slew Rates, Exceptionally Low Output Impedance and High Peak Current Capability
- 1, 2, or 3 Phase Output Form selectable from front panel or bus command
- 20 to 5,000 Hz. Full Power Bandwidth Operation – 5Hz to 50KHz small signal bandwidth, 3dB at 10% of full voltage
- Precision Voltage Programming 0.05% with Continuous Self-Calibration (CSC) engaged
- True-RMS Metering of Volts, Amps, and Power
- GPIB (IEEE-488.2) or RS-232 Interface
- Waveform Library Arbitrary Waveform Generator
- Up to 99 Programs with Associated Transients for Static and Dynamic Test Applications
- UPC Studio Software Suite

#### **Available Options:**

- T-versions include internal transformer assembly for higher voltage ranges
- Programmable Output Impedance
- Harmonic Analysis and Waveform Synthesis
- Peak Inrush Capture and Waveform Analysis (Available on models with UPC3 controller)
- UPC Test Manager Software

# UPC Manager Software Suite Master the Power of the Wave!

UPC Manager Software gives you the tools necessary to quickly and easily operate your AC Power Source. With our graphical interface control all areas of your AC Power Source testing with simple presets, user prompts, test sequences, test plans and custom reports.



#### Model 305AMX

As a member of Pacific Power's AMX-Series popular family of high performance Linear AC Power Sources, the 305AMX offers the same low output voltage noise and distortion, ease of installation, and high AC waveform fidelity as found in all of Pacific Power's Linear AC Power Sources. Control and operational features provide a high degree of versatility and ease of use for applications ranging from simple, manually controlled frequency conversion to harmonic testing and sophisticated programmable transient simulation.

#### **ACTEST POWER**

All 305AMX and 305AMXT models are equipped with a powerful micro-controller with the ability to operate as a fully integrated test system. This enables a variety of power conditions and transients to be applied to the device under test while metering and analyzing all output performance parameters. For higher power requirements, refer to the AMX & ASX series catalog.

#### FREQUENCY/VOLTAGE CONVERSION

The 305AMX is an excellent source of stable AC Voltage over the frequency range of 20 to 5,000 Hz (Direct Coupled Range) or 45 to 5,000 Hz (Transformer Coupled AMXT models) when using the high-end UPC-32 controller. Also available in 1,200 Hz maximum output frequency when using UPC3 or Manual controller. The output frequency is quartz-crystal stabilized. Output voltages up to 270V $_{\rm LL}$  in split phase mode and 234V $_{\rm LL}$  in three phase mode are available on the 305AMX model and up to 600V $_{\rm LL}$  in three phase mode on the 305AMXT model.

#### **PHASE CONVERSION**

With the ability to provide either single or two phase output, the 308AMX is a good choice to conver one-phase line voltage into precisely controlled split (two-phase) or three-phase output power.

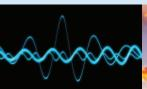
#### **UPC SERIES CONTROLLER**

Three controller models are available in both manual and programmable control version. All controllers provide manual operation from the front panel. Programmable Controllers may be operated from the front panel or from a remote interface via RS 232 or GPIB.

## The Leader in AC Power Technology

An early pioneer in the development solid-state power conversion equipment, Pacific Power Source continues to develop, manufacture, and market both linear and high-performance PWM AC Power Sources. Pacific Power Source's reputation as a market and technology leader is best demonstrated by its continuing investments in both research and development and world-wide customer support. With corporate owned offices in the United States, Germany, the United Kingdom, and China, local personalized support is always available.



















#### Output Ratings

#### **305AMX**

Rated Power (VA) <sup>1</sup>	Coupling Mode	Form <sup>2</sup>	Output Voltage <sup>3</sup> V <sub>RMS</sub> Max (L-N/L-L)	Current <sup>4</sup> (A <sub>RMS</sub> )	Frequency Range	Input Power	Unit Height In/mm/U	Unit Weight (Lbs/Kg)
500	Direct	1Ø/2Ø 3Ø	135/270 135/234	4/2 1.3/Ø	20-5000	1Ø 47-63Hz	5.25/133/3U	60/27

#### 305AMXT

Rated Power (VA) <sup>1</sup>	Coupling Mode	Form <sup>2</sup>	Output Voltage <sup>3</sup> V <sub>RMS</sub> Max (L-N/L-L)	Current <sup>4</sup> (A <sub>RMS</sub> )	Frequency Range	Input Power	Unit Height In/mm/U	Unit Weight (Lbs/Kg)
	Direct	1Ø/2Ø 3Ø	135/270 135/234	4/2 1.3/Ø	20-5000			
500	Transformer 1.5:1	1Ø/2Ø 3Ø	202/404 202/350	2.6/1.3 1.0/Ø	45-5000	1Ø 47-63Hz	5.25/133/3U	75/34
	Transformer 2.0:1	1Ø/2Ø 3Ø	270/540 270/468	2/1 0.75/Ø	45-5000			
	Transformer 2.5:1	1Ø/2Ø 3Ø	338/600 338/585	1.6/0.8 0.6/Ø	45-5000			

#### NOTES:

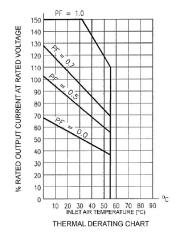
- 1. Rated output power is based on a combination of nominal output voltage, rated current and load power factor. Values stated represent the maximum capabilities of a given model. Consult factory for assistance in determining specific unit capabilities as they might apply to your application.
- 2. Unit is operable as single phase with dual range capability or 3 phase. Output voltage range and 1/2/3 conversions are selected by front panel or bus commands.
- 3. Vmax is output voltage with nominal input and full rated load applied.
- ${\bf 4.\,Available\,current\,will\,vary\,with\,output\,voltage\,and\,power\,factor.\,Current\,shown\,is\,per\,phase.}$

AMX Power Source Specifi	ications (PF	F = 1.0, V <sub>out</sub> > 25% F.S.)			
Output Frequency	Line Regulation	Load Regulation	Output Distortion	Ripple and Noise	Response Time
Full Power 20-5,000 Hz Direct Coupled 45-5,000 Hz Transformer Coupled	0.1% max for a ±10% line change	Direct Coupled Ranges: 0.25% 20 to 2,000 Hz. 0.50% 2,000 to 5,000 Hz. Improves to less than 0.03% with external sense and CSC enabled. Transformer Coupled Ranges: 1:5:1 2% 2:0:1 4% 2:5:1 5%	0.1% THD <sub>AVG</sub> 45 to 1,000 Hz 0.25% THD <sub>AVG</sub> 20 to 5,000 Hz	-//OK	5 µsec typ. For step load change. Small signal bandwidth = 5 Hz to 40 KHz

#### Input Power Requirements (47-63 Hz) 110VAC 120VAC 220VAC 230VAC 240VAC Input Voltage ±10% ±10% ±10% ±10% ±10% 13A<sub>RMS</sub> $7A_{\rm RMS}$ Input Current 14A<sub>RMS</sub> $6A_{\rm RMS}$ $7A_{RMS}$ Recommended 20A 20A 15A 15A 15A Input service

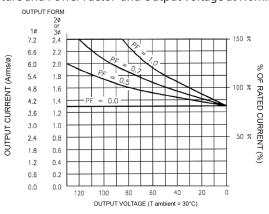
#### Thermal and Power Factor Rating Curves

Rated Continuous Load Current as a Function of Ambient Temperature and Power Factor and Output Voltage at Nominal Input Line.



#### THERMAL RATING -AC CURRENT RMS

Short tem overloads to 150% of rated current are permitted. Operating time before thermal shutdown or circuit breaker trip varies from seconds to several minutes depending upon line and temperature conditions.



POWER FACTOR DERATING CHART 305AMX

#### OUTPUT VOLTAGE-AC VOLTS RMS

Short term overloads to 150% are permitted. Operating time before thermal shutdown or circuit breaker trip varies from seconds to several minutes depending upon line and temperature conditions.



## Total Control, Metering, and Analysis of AC Power-Simple, Intuitive Operation

The UPC Controller is a highly versatile one, two, or three phase oscillator/signal generator designed to control any of Pacific Power's AC Power Sources. Three controller models, UPC-3M, UPC-3, or UPC-32 are offered. To use the full 5KHz power bandwidth of the 305AMX or 305AMXT, the UPC-32 controller is required.

Using the front panel keyboard and display, all controller models provide for selection of power source output mode, coupling, voltage, and frequency. Selecting the correct UPC controller for a given application varies with your test requirement, desired features, and price.

Both the UPC-3 and UPC either RS-232 or GPIB remo in accordance with SCPI (St Instruments).

C-32 Controllers are available with ote interface. Commands are structured tandard Commands for Programmable	


Controller Models						
Features	UPC-3M	UPC-3	UPC-32			
Output Modes	1Ø, 2Ø, & 3Ø	1Ø, 2Ø, & 3Ø	1Ø, 2Ø, & 3Ø			
Waveform Library	Sine	Sine + 21 Editable	Sine + 15 Editable			
Transient Functions	NO	YES, 50 Steps	YES, 99 Steps			
Program Library	NO	99 Programs	99 Programs			
Programmable Current Limit	YES	YES	YES			
Programmable Current Protect	YES	YES	YES			
Programmable Phase Angle	NO	YES, 0 to 359°	YES, 0 to 359°			
CSC (Continuous Self-Calibration)	YES	YES	YES			
Remote Interface Std Opt	NONE NONE	RS-232 GPIB	GPIB RS-232			
Waveform Synthesis/Analysis	NO	OPTIONAL	OPTIONAL			
Prog. Output Impedance	NO	OPTIONAL	OPTIONAL			
Inrush Peak Detect	NO	OPTIONAL	NO			
DRM Link-Synchronization	NO	NO	OPTIONAL			
Line Synchronization	NO	NO	OPTIONAL			

Evternal	Innut	s/Outputs

Analog Auxilary Input	Each phase is algebraically summed with UPC waveform and amplified 25X to the direct coupled output. $\pm 10 \text{Vpk}$ (20Vpk-pk). One input per phase, $Z_{\text{IN}}=600~\Omega$
AM-Amplitude Modulation	$\pm 10$ Vdc (20Vpk-pk) modulates the output voltage $\pm 100\%$ One input per phase. Z $_{\rm IN}$ = 600 $\Omega$
Sync Outputs Zero Crossing	Positive Zero Crossing (0°) of Phase A analog output
Transient Trigger	Pulse at the start of a transient event. (UPC-32 only)
Transient Pedestal	TTL True when a transient is in progress
Output Clock	UPC-3, TTL level pulse rate varies with output frequency UPC-32, TTL level 1024 x output frequency

#### **Waveform Control**

Waveform Synthesis (/HAS Option)	Creates waveform by entering magnitude as % of fundamental and specified phase angle for 2nd through the 51st harmonic
Waveform Analysis (/HAS Option)	Reports waveform harmonic content and phase angle relative to the fundamental for the 2nd through the 51st harmonic as Total, Odd, and Even harmonic distortion



**Output Control Specifications** 


	Output control specifications			
	ı	JPC-3M/UPC-3	UPC-32	
Frequency	Range	20-1,200Hz	20-5,000Hz <sup>(1)</sup>	
	Resolution	4 Signifi	cant Digits	
	Accuracy	±0.01%	of full scale	
Voltage	Range (I-n)	0 - 1	150/375	
	Resolution	0.1V	/ 0.5V	
	Accuracy 0.5% of full scale (CSC Disabled) ±0.05% referenced to Internal Meter (CSC Enabled)			
Phase Angle	Range 0 - 359°			
ØB and ØC relative to ØA	Resolution $\pm 1^{\circ}$			
	Accuracy	15.00 -150Hz, ± 0.5° 15.00 - 300 Hz, ± 1° 15.00 - 600 Hz, ± 2° 15.00 - 1,200Hz, ± 3°	±0.5°	
Current Limit	Range	1Ø = 0 -60A <sub>RMS</sub>	3Ø = 0 - 20 <sub>ARMS</sub>	
Current Limit	Range Resolution	1015	$3Ø = 0 - 20_{ARMS}$ 5% F.S.	

(1) Full power output limited to 1=5,000 Hz in AMX models

Output Motoring

	Output Metering				
	ι	JPC-3M/UPC-3	UPC-32		
Voltmeter	Range	0-354 V <sub>L-N</sub>	, 708V <sub>L-L</sub>		
True V <sub>RMS</sub> each phase	Resolution	0.1V from	nt panel		
pride	Accuracy	±0.2% F.S plus Cal ref.	50-500Hz, $\pm$ 0.25% of rdg. $\pm$ 0.1% F.S. 20-5,000 Hz, $\pm$ 0.5% F.S.		
Ammeter	Range	$1\emptyset = 60A_{RMS'} 3\emptyset$	$\eth = 20A_{RMS}$		
True A <sub>RMS</sub> and Apk each phase	Resolution	0.01A from	nt panel		
	Accuracy	±0.2% F.S plus Cal ref.	±0.25% of rdg. 50-500Hz, ± 0.1% F.S. 20-5,000 Hz, ± 0.5% F.S.		
Power Meter	Range	1Ø = 21,240/Ø (W or V	A), 3Ø = 7,080/Ø (W or VA)		
True Watts and Volt-Amps each	Resolution	1.0 Watt or VA	front panel		
phase	Accuracy	± 1% fu	ıll range		
Power Factor	Resolution	Calculated and di digits following t			
Ratio : kW <sub>mtr</sub> /kVA <sub>mtr</sub>	Accuracy	± 1 % fu	ll range		
Crest Factor Ratio: Apk/A <sub>BMS</sub>	Resolution Calculated and displayed to three digits following the decimal point.				
Tradio: 7 pro 7 <sub>RMS</sub>	Accuracy	± 1 % fu	ll range		
Freq. Display	Range	15.00 -1,200 Hz	20.00-5,000Hz		
	Resolution	100.0-999	99 Hz, 0.01 Hz 9.9 Hz, 0.1 Hz 00 Hz, 1 Hz		
	Accuracy	± 0.01%	í full range		







#### General/Environmental

Temperature	Operating: 0° to 55° C Storage: -10° to 70° C
Humidity	0 - 95%, Non-condensing
Cooling	Front and side forced air intake (100 CFM) with rear exhaust.
Altitude	Operating: 6,500 Ft (1,981m) Storage: 40,000 Ft (12,192 m)
Heat Dissipation	500BTU/ hr (Full kW Load)
Audible Noise	65 dba Max @ 1 Meter
Agency Approvals	Safety UL 61010 -1 EN 61010 -1 EMC EN 61326 -1

Mec	hanical	Spe	cifica	ations
11100	i iai ii cai	JPC.		2010113

Height	305AMX: 3U (5.25", 133mm)			
Depth	305AMX: 23" (584mm) (Approx. from front panel to the rear of chassis.)			
Weight	305AMX: 60 lbs (27kg) 305AMXT: 75 lbs (34kg)			
Mounting	Standard 19" rack (483mm). Cabinet options available.			
Hardware Options				
/S	RS232 Interface. 38.4kbps, (Standard on UPC-3)			
/G	GPIB Interface, IEEE-488.2. (Standard on UPC-32)			
/M7073	Safety Interlock Normally Open Contacts			
/M99413	/M99413 Safety Interlock Normally Closed Contacts			
/MXXXXX	Other factory specified modification			

#### **Protection and Safety**

Hardware	Over-current, short circuit, over-temperature				
Programmable Current Limit	A single RMS programmed, average responding, value is provided for all phases. Limits current by reducing output voltage.				
Programmable Current Protect	Allows the power source to operate in "constant voltage" mode, interrupting output when specified current protect limit is exceeded.				

### Software/Firmware Options

/Prog-Z	Programmable Output Impedance		
/HAS	Harmonic Analysis and Synthesis		
/IR	In-Rush Meter. Capture and view peak in-rush current values via front panel or remote interface (UPC-3 only).		
Test MGR	UPC Test Manager License: Create, edit, and execute Test sequences and reports. Ordered as separate line Item		
Test SEQ	Avionics test sequences; DO-160, ABD-0100, ABD-0100 (A350), Ordered as separate line item, Requires 'Test' Manager License.		

#### Ordering Information

Model	Controller	Options	T-Ratio (305AMXT Only)	Input Voltage (V <sub>IN</sub> )
☐ 305AMX ☐ 305AMXT	UPC-3M UPC-3 UPC-32	See List Above	Ratio 1.5:1 Ratio 2.0:1 Ratio 2.5:1	☐ 110VAC ± 10% ☐ 120VAC ± 10% ☐ 220VAC ± 10% ☐ 230VAC ±10% ☐ 240VAC ±10%

#### Available Models

## With Manual Controller

305AMX-UPC3M 305AMXT-UPC3M

#### With Programmable Controller

305AMX-UPC3 305AMXT-UPC3 305AMXT-UPC32

#### Order Example

305AMXT-UPC32, T= 2.0:1, V<sub>IN</sub>: 120VAC

- 500VA, 3-Phase, AC Power Source with optional transformer and UPC-32 programmable controller.
- Standard GPIB Interface
- 2.0:1 Transformer Ratio
- 120VAC, 1 Phase Input Voltage

#### Typical Delivery Items

- AC Power Source
- English Manuals (AC Source and Controller)
- UPC Studio Software (Download)
- UPC Interactive LabVIEW<sup>TM</sup> Libraries (Download)
- · Compliance Certificate with Test data
- CE Conformity Document (CE Models)



17692 Fitch, Irvine, CA 92614 USA Phone: +1 949.251.1800 Fax: +1 949.756.0756

Toll Free: 800.854.2433 E-mail: sales@pacificpower.com www.pacificpower.com

## **Available from**



# Power sources and test instrumentation solutions

Caltest have been providing power sources and test instrumentation solutions for over 20 years and are proud to represent a number of industry leading manufacturers.

As well as supplying world class power sources and test instrumentation Caltest also has a service centre and UKAS calibration laboratory.

NEED HELP?
CALL US:
01483 302 700

or visit our website for more details

Caltest Instruments Ltd 4 Riverside Business Centre Walnut Tree Close Guildford Surrey GU1 4UG United Kingdom Tel: +44 (0) 1483 302 700 Fax: +44 (0) 1483 300 562 sales@caltest.co.uk www.caltest.co.uk

Sales • Rentals • Service • UKAS Calibration

